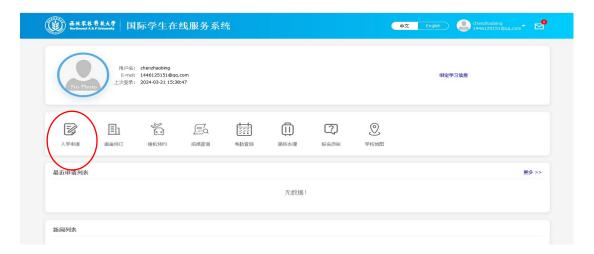
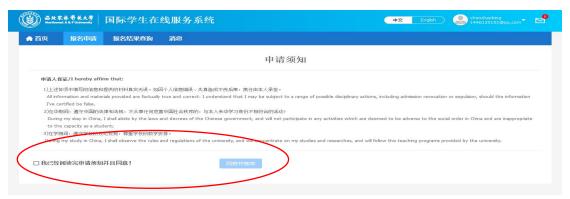
NWAFU APPLICATION PROCESS

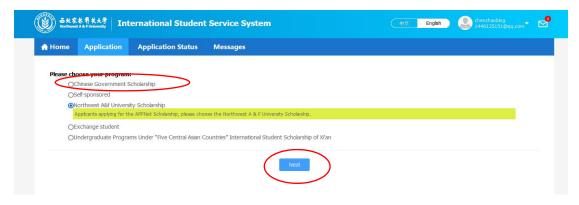
1. Log in web: https://nwsuaf.17gz.org/, register a new account, go to the email to activate it, and log in to the application system, you will see the following page (please follow the red circle).



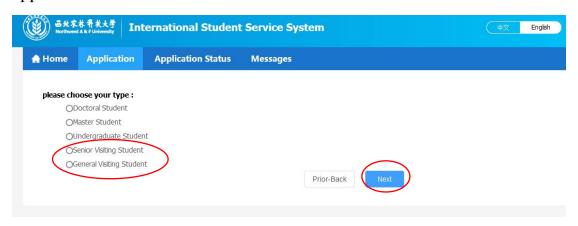
2. Agree after reading the application notice.



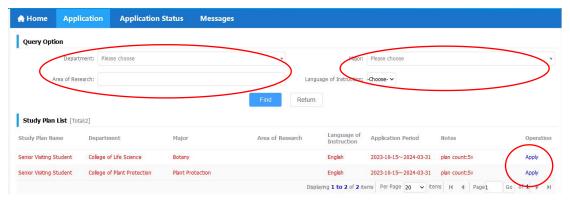
3. Choose the Chinese Government Scholarship for the program.



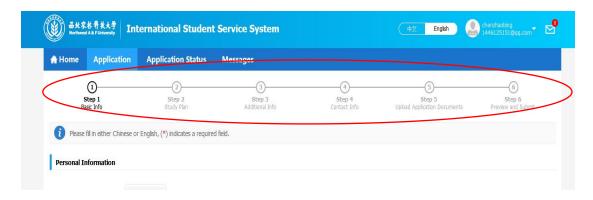
4. Choose the "Senior / General Visting Student" for the type of applicant.



5. Choose the department, the major and languages.



6. Follow the 6 steps to register your information and upload the relative documents.



- 7. Submit your application form.
- 8. Wait for the decision by email.

Note: The documents that must be submitted are as follows:

- 1. The acceptance letter from potential supervisor
- 2. The highest degree certificate notarized by a legitimate institution (if the applicant is not graduate, the student needs to submit the study certificate issued by their university, and submit the notarized certificate of the highest degree certificate when registration)
- 3. Transcripts notarized by a legitimate institution
- 4. Two letters of recommendation from professors (Need to indicate the referrer's unit, position or title, contact information)
- 5. Study plan in China
- 6. Photocopy of passport (Valid for 9 months)
- 7. Certificate of Police Clearance (Valid for 6 month)
- 8. Certificate of physical examination record

 Download from https://is.nwsuaf.edu.cn/docs/20161019153231791636.pdf
 or

 https://is.nwsuaf.edu.cn/docs/20161019153231791636.pdf
- 9. Other supporting materials that can reflect academic level (such as publications, awards, etc.)